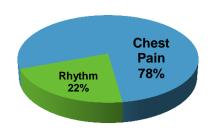
<u>Run Type</u>	Total
Chest Pain	36
Rhythm	10
Grand Total	46

Initial Rhythm	Total
Atrial Fib/Flutter	2
Normal Sinus	30
Other	1
Sinus Brady	3
Sinus Tach	8
Rhythm Attributes	Total
LBBB	4
1st AV Block	1

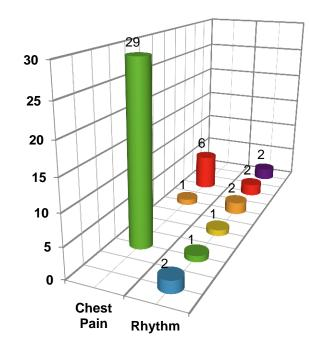


Provider Impression of Symptom Origin

4%



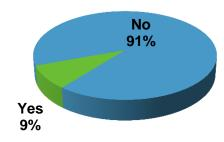
Rogers Fire Department <u>Monthly Cardiac Report</u> <u>October 2015</u>



FIRE - EMS

- Atrial Fib/Flutter
- Normal Sinus
- Other
- Sinus Brady
- Sinus Tach
- SVT

STEMI Presentation Rate



Patient Destination

