Rogers Fire Department

Monthly Activity Report

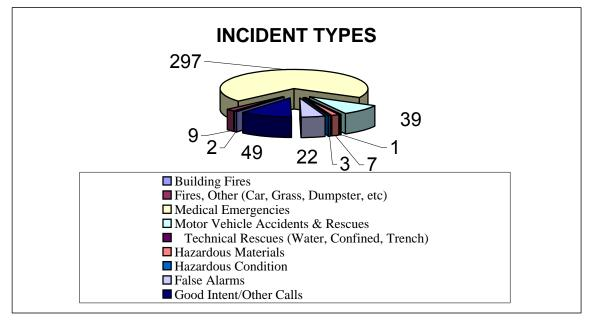
2010 - Oct

FIELD OPERATIONS

The Rogers Fire Department responded to 429 incidents during the month of October 2010.

INCIDENT TYPES

Building Fires	2
Fires, Other (Car, Grass, Dumpster, etc)	9
Medical Emergencies	297
Motor Vehicle Accidents & Rescues	39
Technical Rescues (Water, Confined, Trench)	1
Hazardous Materials	7
Hazardous Condition	3
False Alarms	22
Good Intent/Other Calls	49



DOLLAR LOSS/SAVED

	Month	YTD	YTD Loss/Capita
Total Property/Contents Loss to Fire	\$250	\$3,964,521	\$81
Total Property/Contents Value	\$250,000	\$40,484,815	
Total Saved Property	\$249,750	\$36,520,294	
INJURIES OR DEATH DUE TO FIRE			
	Month	YTD	
Civilian Injury	0	4	
Civilian Death	0	0	
Firefighter Injury	0	2	
Firefighter Death	0	0	

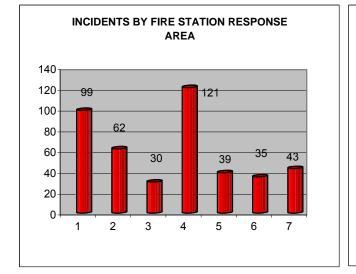
CALLS OF SIGNIFICANCE

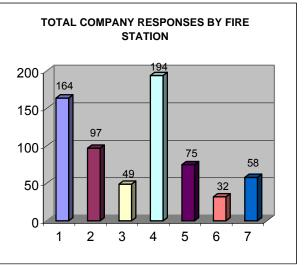
Oct 2 - Carbon Monxide incident at 1727 West Poplar Street

- Oct 2 Motor vehicle accident, high mechanism, at I-540 and Pauline Whitaker Parkway
- Oct 8 Trash truck on fire at 5402 South 44th Street
- Oct 9 1st alarm fire at 6512 West Alyssa Lane
- Oct 14 Technical rescue at 1839 South 11th Place
- Oct 24 Motor vehicle accident, high mechanism, at 800 West Price Lane
- Oct 28 1st alarm fire in an apartment at 2605 West Olive Street (Chimney Fire)

ESTIMATED WATER USAGE

Training	2,000 Gallons	Incidents	3,000 Gallons
INCIDENTS B	Y FIRE STATION RES	PONSE AREA	
Station 1, D	owntown		99
Station 2, M	lidtown		62
Station 3, A	irport		30
Station 4, V	Vestside		121
Station 5, P	Pinnacle Hills		39
Station 6, B	Bellview		35
Station 7, S	Southeast		43





RESPONSES BY FIRE UNIT

Truck 1	54
Truck 5	23
Engine 2	97
Engine 3	5
Engine 4	83
Engine 6	10
Engine 7	7
Brush 4	0
Brush 6	1
Airport Crash Truck	0

Medic 1	82
Medic 3	44
Medic 4	111
Medic 5	45
Medic 6	21
Medic 7	51
Battalion 1	28
Rescue 5	7

RESPONSE TIME SUMMARY (INCLUDES IN CI	AND COUNTY AREAS	S)	
1 Minute or Less			11.6%	
2 Minutes		130	20.5%	32.1%
3 Minutes			20.5%	52.6%
4 Minutes			15.7%	68.3%
5 Minutes			12.1%	80.4%
6 Minutes			5.3%	85.7%
7 - 9 Minutes, 59 Seconds			7.6%	93.3%
10 Minutes or Greater			4.0%	30.070
Citywide Average Response		40 40 40 40 40		
MUTUAL AID Given		0		
Received		0		
Received		0		
OTHER STATISTICS				
Overall Average Response T	ime for 2nd Unit (here Applicable)	6:57	
Number of Overlapping (simu	ultaneous) incider		86, 20%	
EMERGENCY MEDICAL DIV	ISION			
	101011			
MEDICAL CALLS BY CHIEF C	OMPLAINT			
Abdominal Pain		14 4% Pregnancy		2 1%
Airway Obstruction		0 0% Respiratory D	vistress	32 10%
Allergic Reaction		3 1% Respiratory A	rrest	0 0%
Altered Level of Consciousne	ess	33 10% Seizure		17 5%
Behavioral Disorder		13 4% Sexual assau	lt	0 0%
Cardiac Arrest		7 2% Stings / Bites		0 0%
Cardiac Rhythm Disturbance		10 3% Smoke Inhala	ition	0 0%
Chest Pain		22 7% Stroke / CVA		4 1%
Diabetic Symptoms		6 2% Syncope		17 5%
Hyperthermia		0 0% Traumatic Inju	Jrv	86 25%
Hypovolemia / shock		1 0% Vaginal hemo	•	1 0%
Obvious Death		2 1% Not Known	- 0 -	2 1%
Poisoning		8 2% Not Applicable	e	23 7%
		Not Available		37 11%
ADVANCED LIFE SUPPORT S	KILLS			
IV Attempts	207			
IV Starts Successful	147			
Efficiency	71%			
Intubation Attempts	5			
Intubation Success	4			
Efficiency	80%			
AMBULANCE TRANSPORT DE	STINATIONS			
Not Specified or Not Transpo	orted	71	21%	
0010, Mercy Medical Center,		208		
1022, Northwest Medical Cer		7	2%	

51

1

15%

0%

1022, Northwest Medical Center, Springdale 2022, Northwest Medical Center, Bentonville 3022, Northwest Medical Center, Willow Creek

PATIENTS BY AGE GROUP AND GENDER

Age 0-9	15	Age 50-59	37
Age 10-19	24	Age 60-69	41
Age 20-29	40	Age 70-79	36
Age 30-39	33	Age 80-89	58
Age 40-49	38	Age ≥ 90	16

Male Patients	143	42.3%
Female Patients	183	54.1%
Not Specified	12	3.5%

FIRE PREVENTION DIVISION

FIRE PREVENTION	
Fire Inspections	49
Plan Reviews	12
Public Education Events	31
Adults in Attendance	403
Children in Attendance	1932
Smoke Alarms Installed	4
Car Seat Installation	0
Notice of Violations Issued	5
Citations Issued	0

TRAINING (HOURS)

Classes		Hrs	Attendees
	6	32.5	19
	3	18	8
	1	160	4
	1	2	1
	14	106	45
	1	80	1
	0	0	0
	5	1184	95
	6	184	37
	37	1766	210
		17.7	
	Classes	6 3 1 1 14 1 0 5 6	6 32.5 3 18 1 160 1 2 14 106 1 80 0 0 5 1184 6 184 37 1766

LEADERSHIP TEAM

ADMINISTRATION ACTIVITIES

Command Staff Meetings	4 Meetings	5 hrs
Company Officer Meetings	3 Meetings	5 hrs
Number of Evaluations Performed		9
Worker Compensation Injuries		2
Percentage of Incomplete NFIRS Reports		0%

RETIREMENTS

None

ANNIVERSARIES

Michael Smith	29 Years
Dusty Meredith	10 Years
John Fox	7 Years
Joseph Jerabeck	7 Years
Brent Rush	7 Years
Rob Sampier	7 Years
Colt Lundberg	4 Years
Adam Frederking	2 Years
Justin Humes	2 Years